# Formosan Termite Tactics 101: 10 ways to win



# Tactic #1: Know your enemy!

# The Formosan Termite (Coptotermes formosanus)

Native to China, not Florida

 Came into our Southern ports during WWII on wood packing material





#### Formosan termite colonies

Contain millions of individuals



- Colonies have caste systems:
  - > Worker (Damager)
  - Soldier (Defender)
  - > King and Queen (Reproductives)
    - Mature queens can lay up to 3,000 eggs/day

# Formosans are Subterranean Termites

- Live in and invade from the underground
- Hidden habits
- Can cover up to 1 acre



#### Formosans Need Moisture!

Need MOISTURE to survive and thrive



#### Formosan Soldiers

- Up to 20% of the colony
  - Native termite up to 2%
- Very aggressive
- Oval head with curved mandibles
  - Secrete a white defensive chemical



#### Swarms

- Winged termites swarm April to July
  - Mother's Day is the typical start
- At dusk on warm (80°F), calm, humid nights
- Attracted to lights, turn porch lights off or use a yellow bug light





## Swarms





# Tactic #2: Know what your enemy is capable of



- \$1 Billion a year in the US
- Will eat anything wood based
- Create mud tubes and carton nests
- Prefer height and meaty structural

Remember: Colonies in the Millions that need and thrive on MOISTURE



Carton Nest


#### Mud tubes



































# Tactic #3: Team up with a licensed pest control company

### Formosan termite protection

Prevention is the BEST protection!

- New Construction treatment:
  - Chemical barrier treatment and/or
  - > Borate wood treatment and/or
  - Bait system

#### New Construction Treatments

- Chemical Pre-treatment
  - Before concrete slab poured
  - Horizontal surface barrier
  - Plumbing penetrations
- Chemical Post-treatment
  - Trenching/drilling
  - Exterior vertical barrier
  - After house/landscape complete



#### New Construction Treatments

#### Borate treatment

- Applied after ALL wood framing is complete, before insulation
- Borate salts
- Nontoxic to humans/animals
- Permanent barrier



# Bait systems

- New or existing construction
- Installed around perimeter of home after completion
- Requires an ACTIVE baiting termite contract!



## Formosan termite protection

• Existing Construction:

- Trenching/drilling chemical treatment to foundation
- Foam treatment in walls/voids

Bait system

#### FL Law and Termites

- > Chapter 482: Pest Control
- Chapter 5E-14: Pest Control Regulations
- Licensing and enforcement by FDACS-AES:
  - Florida Department of Agriculture and Consumer Services
  - Division of Agricultural Environmental Services



# Tactic #4: Know your termite contract coverage

#### WDO Termite Contracts

- WDO=Wood Destroying Organism
- Formosan termites specifically
- Retreat, retreat/repair, spot treatment
- Structures covered, duration
- Hardwood flooring
- Aerial infestations

# WDO Termite Contracts

- Costs of repair or demolition
- Contract transferrable
- Existing conducive conditions for termites:
  - Water leaks, wood to ground contact, foundation cracks, vegetation or firewood by foundation
- Have an attorney review
- New Rule in development

### Tactic #5: Reduce moisture

- Proper grading of home so water flows away
- Effective gutter and drainage systems
  - Extend 1 ft from home



Keep gutters clean and maintained



 No sprinklers "watering" the home, direct spray away



- Repair all leaks
  - Especially check around windows
  - > Blown in/foam insulation can retain moisture







Adequate ventilation in crawl space





# Tactic #6: Keep plant material away

Keep landscaping 6 inches to 1 ft from foundation



Keep woodpiles as far away as possible



Remove tree stumps/roots



Trim tree limbs



Tactic #7:
No wood or siding to ground contact

# No wood/stucco to ground contact


- Keep stucco and exposed wood 6" from soil
  - > Includes decks!





# No wood/stucco to ground contact

Stucco and exposed wood 6" from soil





Tactic #8: Repair cracks

## Repair cracks

- Repair cracks and holes in foundation and all around exterior
  - > 1/64<sup>th</sup> of an inch for termite to invade



# Repair cracks

Keep stucco repaired and sealed tight



# Tactic #9: Don't disturb your termite treatment

#### Don't disturb treatment

 Don't remove treated soil directly around the foundation



#### Don't disturb treatment

 For a borate treated home, make sure if new wood is added, it is ALL borate treated






# Tactic #10: Take action now!



# Take action now!





# Take action now!



### Tactic summary:

- 1. Know your enemy
- 2. Know what your enemy can do
- 3. Team up with Pest Control Company
- 4. Know your contract coverage
- 5. Reduce moisture
- 6. Keep plant material away
- 7. No wood/siding to soil contact
- 8. Repair cracks
- 9. Don't disturb your treatment
- 10. Take action now!

## Pest Control Complaints:

FDACS-AES: Agricultural Environmental Services

- Form: FDACS 13621
- Phone #: (850) 617-7996
- File online: http://www.freshfromflorida.com/Division s-Offices/Agricultural-Environmental-Services/Consumer-Resources

#### For more info:

- FDACS-AES Termite Help:
  - http://www.freshfromflorida.com/Divisions-Offices/Agricultural-Environmental-Services/Consumer-Resources/Consumer-Protection/Pest-Control/Florida-Termite-Help
- University of Florida Featured Creatures:
  - http://entnemdept.ufl.edu/creatures/urban/termites/formosan\_termite.htm

#### Contact info:

- Johanna Welch, DPM
  - Johanna.welch@freshfromflorida.com